

16024 County Road X, Kiel, WI USA 53042 800-693-3144

www.aquamasterfountains.com


## **GALAXY SELECT® SERIES**

### **AQUARIUS**



HORSEPOWER	10	15	20	25
HT x DIA ft UPPER	55	65	70	80
HT x DIA ft LOWER	15 x 55	18 x 60	20 x 70	22 x 80
ELECTRICAL RATING Ph   VOLTAGE   AMPS	1   220-240   58A 3   220-240   34A 3   440-480   17A	3   220-240   44A 3   440-480   22A	3   220-240   54A 3   440-480   27A	3   220-240   64A 3   440-480   32A

## **GALAXY SELECT® SERIES DESIGN**



### Galaxy Select® Series

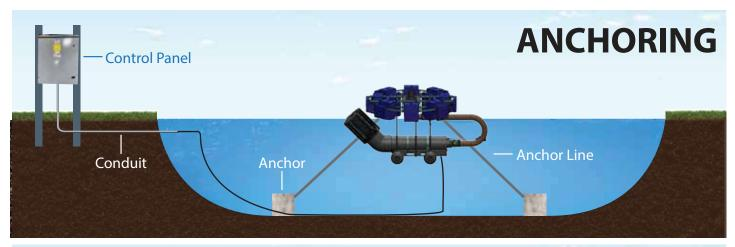
- 1 Tool Less Series 316 Stainless Steel Light Bracket
- **2 -**Non-servicable, Oil Free, Water Cooled Motor with all Stainless Steel Pump Assembly
- 3-360° Available Tie Down Area
- **4** Removable Discharge Tube and Intake Screen for Compact Storage

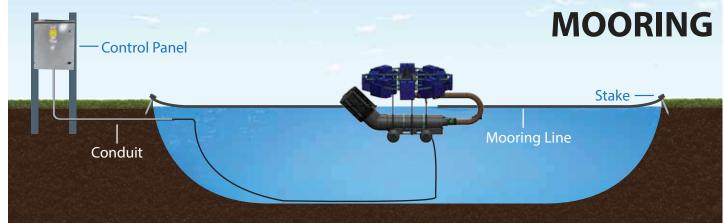
- **5**-Interchangeable Nozzles-Threaded and Tethered
- **6 -** Removable Float Assembly for Easy Access to the Motor/Pump Assembly
- **7-** Easy Rolling Wheels with a Solid Axle
- **8** Twist Locking Screen for Tool Less Removal for Cleaning with Double Handles





# **INSTALLATION**





# **CONTROL PANEL**



- Outdoor rated, lockable enclosure constructed of galvanized steel; powder coated gray
- Standard enclosure size 30" x 24" x 8"
- Digital timer with battery back-up
- LED lighting circuit included in all control panels
- Custom control panels for multiple units and options are available
- Franklin sub monitor provides: overcurrent protection undercurrent protection
- Ground fault protection
- Soft Starter and Manual Motor Protector







16024 County Road X, Kiel, WI USA 53042 800-693-3144

www.aquamasterfountains.com


## **GALAXY SELECT® SERIES**

### **ARIES**



HORSEPOWER	10	15	20	25	
HT x DIA ft UPPER	47	58	64	70	
HT x DIA ft LOWER	30 x 60	35 x 60	37 x 60	40 x 65	6
ELECTRICAL RATING Ph   VOLTAGE   AMPS	1   220-240   58A 3   220-240   34A 3   440-480   17A	3   220-240   44A 3   440-480   22A	3   220-240   54A 3   440-480   27A	3   220-240   64A 3   440-480   32A	60Hz

## **GALAXY SELECT® SERIES DESIGN**



### Galaxy Select® Series


- **1**-Tool Less Series 316 Stainless Steel Light Bracket
- **2** -Non-servicable, Oil Free, Water Cooled Motor with all Stainless Steel Pump Assembly
- 3 360° Available Tie Down Area
- **4** Removable Discharge Tube and Intake Screen for Compact Storage


- **5** Interchangeable Nozzles-Threaded and Tethered
- **6 -** Removable Float Assembly for Easy Access to the Motor/Pump Assembly
- **7-** Easy Rolling Wheels with a Solid Axle
- **8** Twist Locking Screen for Tool Less Removal for Cleaning with Double Handles





# **INSTALLATION**





# **CONTROL PANEL**



- Outdoor rated, lockable enclosure constructed of galvanized steel; powder coated gray
- Standard enclosure size 30" x 24" x 8"
- Digital timer with battery back-up
- LED lighting circuit included in all control panels
- Custom control panels for multiple units and options are available
- Franklin sub monitor provides: overcurrent protection undercurrent protection
- Ground fault protection
- Soft Starter and Manual Motor Protector





www.aquamasterfountains.com


## **GALAXY SELECT® SERIES**

### **GEMINI**



HORSEPOWER	10	15	20	25	
HT x DIA ft	65 x 2	76 x 2	85 x 2	104 x 2	
ELECTRICAL RATING Ph   VOLTAGE   AMPS	1   220-240   58A 3   220-240   34A 3   440-480   17A	3   220-240   44A 3   440-480   22A	3   220-240   54A 3   440-480   27A	3   220-240   64A 3   440-480   32A	60Hz

## **GALAXY SELECT® SERIES DESIGN**



#### Galaxy Select® Series


- **1**-Tool Less Series 316 Stainless Steel Light Bracket
- **2 -**Non-servicable, Oil Free, Water Cooled Motor with all Stainless Steel Pump Assembly
- 3 360° Available Tie Down Area
- **4** Removable Discharge Tube and Intake Screen for Compact Storage


- **5** Interchangeable Nozzles-Threaded and Tethered
- **6 -** Removable Float Assembly for Easy Access to the Motor/Pump Assembly
- **7-** Easy Rolling Wheels with a Solid Axle
- **8** Twist Locking Screen for Tool Less Removal for Cleaning with Double Handles





# **INSTALLATION**





# **CONTROL PANEL**



- Outdoor rated, lockable enclosure constructed of galvanized steel; powder coated gray
- Standard enclosure size 30" x 24" x 8"
- Digital timer with battery back-up
- LED lighting circuit included in all control panels
- Custom control panels for multiple units and options are available
- Franklin sub monitor provides: overcurrent protection undercurrent protection
- Ground fault protection
- Soft Starter and Manual Motor Protector





## **GALAXY SELECT® SERIES**


### **LEO**



**BRINGING WATER TO LIFE** 

HORSEPOWER	10	15	20	25
HT x DIA ft	50 x 10	56 x 10	61 x 10	67 x 10
ELECTRICAL RATING Ph   VOLTAGE   AMPS	1   220-240   58A 3   220-240   34A 3   440-480   17A	3   220-240   44A 3   440-480   22A	3   220-240   54A 3   440-480   27A	3   220-240   64A 3   440-480   32A

## **GALAXY SELECT® SERIES DESIGN**



### Galaxy Select® Series


- **1**-Tool Less Series 316 Stainless Steel Light Bracket
- **2** -Non-servicable, Oil Free, Water Cooled Motor with all Stainless Steel Pump Assembly
- 3 360° Available Tie Down Area
- **4** Removable Discharge Tube and Intake Screen for Compact Storage


- **5** Interchangeable Nozzles-Threaded and Tethered
- **6 -** Removable Float Assembly for Easy Access to the Motor/Pump Assembly
- **7-** Easy Rolling Wheels with a Solid Axle
- **8** Twist Locking Screen for Tool Less Removal for Cleaning with Double Handles





# **INSTALLATION**





# **CONTROL PANEL**



- Outdoor rated, lockable enclosure constructed of galvanized steel; powder coated gray
- Standard enclosure size 30" x 24" x 8"
- Digital timer with battery back-up
- LED lighting circuit included in all control panels
- Custom control panels for multiple units and options are available
- Franklin sub monitor provides: overcurrent protection undercurrent protection
- Ground fault protection
- Soft Starter and Manual Motor Protector







16024 County Road X, Kiel, WI USA 53042 800-693-3144

www.aquamasterfountains.com


## **GALAXY SELECT® SERIES**

### **OLYMPIAN**



HORSEPOWER	10	15	20	25	
HT x DIA ft UPPER	21 X 3	24 x 3	28 x 4	31 x 4	
HT x DIA ft MIDDLE	17 x 3	18 x 3	20 x 4	27 x 4	
HT x DIA ft LOWER	14 x 3	16 x 3	17 x 4	23 x 4	ZH09
ELECTRICAL RATING Ph   VOLTAGE   AMPS	1   220-240   58A 3   220-240   34A 3   440-480   17A	3   220-240   44A 3   440-480   22A	3   220-240   54A 3   440-480   27A	3   220-240   64A 3   440-480   32A	2

## **GALAXY SELECT® SERIES DESIGN**



### Galaxy Select® Series


- 1 Tool Less Series 316 Stainless Steel Light Bracket
- **2 -**Non-servicable, Oil Free, Water Cooled Motor with all Stainless Steel Pump Assembly
- 3-360° Available Tie Down Area
- **4** Removable Discharge Tube and Intake Screen for Compact Storage


- **5**-Interchangeable Nozzles-Threaded and Tethered
- **6 -** Removable Float Assembly for Easy Access to the Motor/Pump Assembly
- **7-** Easy Rolling Wheels with a Solid Axle
- **8** Twist Locking Screen for Tool Less Removal for Cleaning with Double Handles





# **INSTALLATION**





# **CONTROL PANEL**



- Outdoor rated, lockable enclosure constructed of galvanized steel; powder coated gray
- Standard enclosure size 30" x 24" x 8"
- Digital timer with battery back-up
- LED lighting circuit included in all control panels
- Custom control panels for multiple units and options are available
- Franklin sub monitor provides: overcurrent protection undercurrent protection
- Ground fault protection
- Soft Starter and Manual Motor Protector







16024 County Road X, Kiel, WI USA 53042 800-693-3144

www.aquamasterfountains.com


# **GALAXY SELECT® SERIES**

### **TAURUS**



HORSEPOWER	10	15	20	25	
HT x DIA ft UPPER	42	55	60	64	
HT x DIA ft MIDDLE	28 x 50	30 x 50	31 x 55	32 x 60	
HT x DIA ft LOWER	12 x 65	13 x 65	15 x 70	16 x 75	ZH09
ELECTRICAL RATING Ph   VOLTAGE   AMPS	1   220-240   58A 3   220-240   34A 3   440-480   17A	3   220-240   44A 3   440-480   22A	3   220-240   54A 3   440-480   27A	3   220-240   64A 3   440-480   32A	Z

## **GALAXY SELECT® SERIES DESIGN**



### Galaxy Select® Series


- **1**-Tool Less Series 316 Stainless Steel Light Bracket
- **2 -**Non-servicable, Oil Free, Water Cooled Motor with all Stainless Steel Pump Assembly
- 3-360° Available Tie Down Area
- **4** Removable Discharge Tube and Intake Screen for Compact Storage


- **5** Interchangeable Nozzles-Threaded and Tethered
- **6 -** Removable Float Assembly for Easy Access to the Motor/Pump Assembly
- **7-** Easy Rolling Wheels with a Solid Axle
- **8** Twist Locking Screen for Tool Less Removal for Cleaning with Double Handles





# **INSTALLATION**





# **CONTROL PANEL**



- Outdoor rated, lockable enclosure constructed of galvanized steel; powder coated gray
- Standard enclosure size 30" x 24" x 8"
- Digital timer with battery back-up
- LED lighting circuit included in all control panels
- Custom control panels for multiple units and options are available
- Franklin sub monitor provides: overcurrent protection undercurrent protection
- Ground fault protection
- Soft Starter and Manual Motor Protector





### www.aquamasterfountains.com

## **GALAXY SELECT® SERIES**

### **VIRGO**



HORSEPOWER	10	15	20	25	
HT x DIA ft UPPER	46	54	61	64	
HT x DIA ft LOWER	21 x 60	22 x 65	23 x 65	24 x 65	6
ELECTRICAL RATING Ph   VOLTAGE   AMPS	1   220-240   58A 3   220-240   34A 3   440-480   17A	3   220-240   44A 3   440-480   22A	3   220-240   54A 3   440-480   27A	3   220-240   64A 3   440-480   32A	60Hz

## **GALAXY SELECT® SERIES DESIGN**



### Galaxy Select® Series


- 1 Tool Less Series 316 Stainless Steel Light Bracket
- **2 -**Non-servicable, Oil Free, Water Cooled Motor with all Stainless Steel Pump Assembly
- 3-360° Available Tie Down Area
- **4**-Removable Discharge Tube and Intake Screen for Compact Storage


- **5**-Interchangeable Nozzles-Threaded and Tethered
- **6 -** Removable Float Assembly for Easy Access to the Motor/Pump Assembly
- **7-** Easy Rolling Wheels with a Solid Axle
- **8** Twist Locking Screen for Tool Less Removal for Cleaning with Double Handles





# **INSTALLATION**





# **CONTROL PANEL**



- Outdoor rated, lockable enclosure constructed of galvanized steel; powder coated gray
- Standard enclosure size 30" x 24" x 8"
- Digital timer with battery back-up
- LED lighting circuit included in all control panels
- Custom control panels for multiple units and options are available
- Franklin sub monitor provides: overcurrent protection undercurrent protection
- Ground fault protection
- Soft Starter and Manual Motor Protector



